# Influence of a Salinity Gradient on the Vessel Characters of the Mangrove Species *Rhizophora mucronata*

NELE SCHMITZ<sup>1,2,\*</sup>, ANOUK VERHEYDEN<sup>2,†</sup>, HANS BEECKMAN<sup>2</sup>, JAMES GITUNDU KAIRO<sup>3</sup> and NICO KOEDAM<sup>1</sup>

<sup>1</sup>Vrije Universiteit Brussel (VUB), Laboratory for General Botany and Nature Management (APNA), Pleinlaan 2, 1050 Brussels, Belgium, <sup>2</sup>Royal Museum for Central Africa (RMCA), Laboratory of Wood Biology and Wood Collection, Leuvensesteenweg 13, 3080 Tervuren, Belgium and <sup>3</sup>Kenya Marine and Fisheries Research Institute (KMFRI), PO Box 81651, Mombasa, Kenya

Received: 4 May 2006 Returned for revision: 20 June 2006 Accepted: 1 September 2006 Published electronically: 24 October 2006

- Background and Aims Although mangroves have been extensively studied, little is known about their ecological wood anatomy. This investigation examined the potential use of vessel density as a proxy for soil water salinity in the mangrove species *Rhizophora mucronata* (Rhizophoraceae) from Kenya.
- *Methods* In a time-standardized approach, 50 wood discs from trees growing in six salinity categories were investigated. Vessel densities, and tangential and radial diameters of rainy and dry season wood of one distinct year, at three positions on the stem discs, were measured. A repeated-measures ANOVA with the prevailing salinity was performed.
- Key Results Vessel density showed a significant increase with salinity, supporting its use as a prospective measure of salinity. Interestingly, the negative salinity response of the radial diameter of vessels was less striking, and tangential diameter was constant under the varying environmental conditions. An effect of age or growth rate or the presence of vessel dimorphism could be excluded as the cause of the absence of any ecological trend.
- Conclusions The clear trend in vessel density with salinity, together with the absence of a growth rate and age effect, validates the potential of vessel density as an environmental proxy. However, it can only be used as a relative measure of salinity given that other environmental variables such as inundation frequency have an additional influence on vessel density. With view to a reliable, absolute proxy, future research should focus on finding wood anatomical features correlated exclusively with soil water salinity or inundation frequency. The plasticity in vessel density with differing salinity suggests a role in the establishment of a safe water transport system. To confirm this hypothesis, the role of inter-vessel pits, their relationship to the rather constant vessel diameter and the underlying physiology and cell biology needs to be examined.

**Key words:** *Rhizophora mucronata*, mangrove, ecological wood anatomy, vessel density, vessel diameter, proxy, salinity, inundation frequency, Kenya, hydraulic architecture.

## INTRODUCTION

Mangroves are tropical and subtropical forests occurring in the intertidal areas of coastal shorelines protected from wave action. Mangrove forests provide a plethora of ecosystem services and products and play an important socio-economic as well as ecological role (Rönnbäck, 1999; Dahdouh-Guebas et al., 2000, 2005; Kairo et al., 2001; Moberg and Rönnbäck, 2003). World-wide disappearance of mangrove forests is undoubtedly mainly caused by large-scale clear cutting and land conversion (Valiela et al., 2001; FAO, 2003). However, changing environmental conditions, in particular salinity, can also lead to mangrove degradation and die-off (Spalding et al., 1997; Kathiresan, 2002). Changes in soil water salinity can be influenced by climate (Drexler and Ewel, 2001) as well as by human impacts caused by leakage from salt extraction pans or by the damming or redirection of rivers (Kovacs et al., 2001; Alongi, 2002). Nevertheless, relating mangrove degradation to changes in soil water salinity is still impeded by a lack of local, long-term environmental data (Kovacs *et al.*, 2001). Performing salinity measurements on a long-term basis is impractical as the spatial and temporal variations in the mangrove habitat (cf. Ridd and Renagi, 1996; Ball, 1998; Matthijs *et al.*, 1999; Marchand *et al.*, 2004) would require a high sampling intensity. Therefore, there is an urgent need for proxies of environmental conditions and in particular of salinity.

Recently, the presence of annual growth rings was discovered in the mangrove Rhizophora mucronata from Kenya (Verheyden et al., 2004) and R. mangle from northern Brazil (Menezes et al., 2003). The annual rings are composed of a zone of low vessel density and a zone of high vessel density, which are produced during, respectively, the rainy season (earlywood) and dry season (latewood) (Verheyden et al., 2004). Verheyden et al. (2005) further suggested that wood anatomical features in R. mucronata could be a potential proxy for past environmental conditions. In particular, temporal changes in soil water salinity might be recorded in vessel density (Verheyden et al., 2005) through the effect of salinity as a determining factor for the regulation of water transport in mangroves (Naidoo, 1985, 1986; Clough and Sim, 1989; Lin and Sternberg, 1993; Zimmermann et al., 1994; Sobrado, 2001; Paliyavuth et al., 2004; Lopez-Portillo

<sup>\*</sup> For correspondence. E-mail nschmitz@vub.ac.be

<sup>&</sup>lt;sup>†</sup> Present address: Department of Biology, SUNY Orange County Community College, 115 South Street, Middletown, NY 10940, USA.

TABLE 1. Characteristics of the studied Rhizophora mucronata specimens and the different sampling sites

Site*	n	Tw number <sup>†</sup>	Age (years) <sup>‡</sup>	Salinity (‰) <sup>§</sup>	Salinity category <sup>¶</sup>	Inundation class**
1	10	55904 to -08, 56705 to -09	9–16	26.4	1	3
2	5	56710 to -14	17–37	31.9	2	3
3	4	55883 to -86	11-22	33.6	2	1
4	5	55872, -73, -76, -80, -81	17–33	35.2	3	2
5	5	55958, -75, -78, -90, -91	4–5	35.4	3	3
6	10	55890 to -94, 56725 to -29	11-24	38-2	4	2
7	7	55887 to -89, 56730, -33, -34, -36	25-57	42.7	5	4
8	4	56721 to -24	4-20	49.2	6	2

<sup>\*</sup> See also Fig. 1.

et al., 2005). However, precipitation, which was taken as a measure of salinity, exhibited the lowest correlation coefficient with vessel density (Verheyden et al., 2005). The authors suggested that the low correlation might be due to environmental and climatic factors interfering with the salinity–rainfall relationship. During the rainy season, salt is flushed not only directly by rainfall but also by land run-off, groundwater flow and river input, all related to the topography of the environment (Ewel et al., 1998; Hoguane et al., 1999). Other determinants of salinity are the water retention capacity of the soil (Wiemann et al., 1998), evaporation intensity (Naidoo, 1989) and tidal inundation (Lin and Sternberg, 1992, 1993; Passioura et al., 1992). The effect of salinity per se on vascular features still needs to be demonstrated (Verheyden et al., 2005).

The present study investigated the potential of vessel features as a proxy for soil water salinity in the mangrove species *R. mucronata* in Gazi Bay, Kenya. Time series of data records of salinity *per se* are not available for the study area, hampering investigations of the effect of temporal changes in salinity on vessel features. As an alternative, a time-standardized measuring approach is used to allow an accurate comparison between spatial differences in soil water salinity and vessel density and diameter. In this way, information will be indirectly gained regarding their proxy potential to trace temporal changes in salinity.

## MATERIALS AND METHODS

Study sites and sample collection

The study sites are located in the mangrove forest of Gazi Bay (39°30′E, 4°25′S), situated approx. 50 km south of Mombasa, Kenya. Two seasonal rivers discharge into the bay and provide a freshwater source for the mangroves: the Mkurumuji and the Kidogoweni (Kitheka, 1997).

Wood discs from the trunk of 50 trees (now part of the wood collection of the Royal Museum for Central Africa, Tervuren, Belgium; for accession numbers see Table 1) of *Rhizophora mucronata* Lam. were collected in October 1999 and May 2002. Tree diameters at 1·3 m height varied between 2 and 10 cm and were associated with a cambial

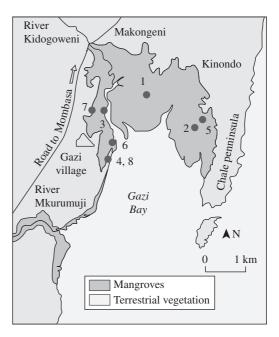


Fig. 1. Map of the study site, Gazi Bay (Kenya), indicating the different sites where wood discs were collected. Sites four and eight are only 20 m from each other but site four is at the fringe and site eight in the middle of a basin forest (see also Table 1) (adapted from UNEP, 2001).

age in 1998 of 4–57 years (Table 1). The trees originate from eight sites (4–10 trees per site), selected for their differences in salinity and inundation class (Fig. 1, Table 1). Soil water was collected in 1998, 1999 and 2002 at 10 cm depth using a punctured plastic tube connected to a vacuum pump. At each site, 1–3 salinity measurements were carried out with a WTW P4 multiline conductivity meter (Wissenschaftlich-Technische Werkstätten GmbH, Weilheim, Germany). Within the studied mangrove stands, soil water salinity ranged from 26·4 to 49·2 ‰, which is the upper limit of distribution of *R. mucronata* in Gazi (data from Verheyden, 2004). Sites were divided into six salinity categories (SAL1–SAL6); sites two and three as well as sites four and five were combined (Table 1). This was justified as there was no statistical difference between

<sup>&</sup>lt;sup>†</sup> Accession number of the samples in the Tervuren wood collection.

<sup>&</sup>lt;sup>‡</sup> Cambial age in 1998.

<sup>§</sup> Soil water salinity at 10 cm depth, data from Verheyden (2004).

<sup>¶</sup> Salinity categories (see Materials and methods).

<sup>\*\*</sup> Inundation class according to Watson (1928) in Macnae (1968).

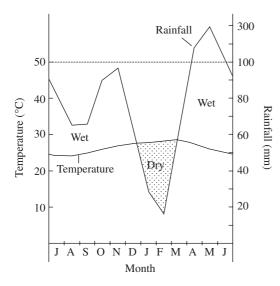


FIG. 2. Climate diagram of Mombasa (39°36′E, 4°0′S) adapted from Lieth *et al.* (1999), showing the long (April–July) and short (October–November) rainy season and one distinct dry season (January–February). Dotted area, dry season; plain white area, wet season. The precipitation axis is reduced to one-tenth scale above the dotted horizontal line.

the combined sites [ANOVA, Tukey's honest significant difference (HSD) test]. Depending on the topography and the tidal range, zones of different inundation classes can be defined. Inundation classes one, two, three and four correspond to an area being inundated by, respectively, 100–76, 75–51, 50–26 and 25–5% of the high tides (cf. Tomlinson, 1994).

#### Climate description

The climate along the Kenyan coast is characterized by a bimodal distribution of precipitation, which results in a long rainy season (April–July), a short rainy season (October–November) and one distinct dry season (January–February) (Fig. 2). In accordance with earlywood formation (see Verheyden *et al.*, 2004), the term 'rainy season' will further be used to indicate the period of both the long and the short rainy season (April–November).

### Sample preparation and wood anatomical measurements

Wood samples were air-dried and sanded using a series of sandpaper from 100 to 1200 grit. Vessel features were measured directly on the sanded stem discs making use of digital image analysis software (AnalySIS Pro v.3, Soft Imaging System GmbH, Münster, Germany), at an optical magnification of ×12·5. Vessel density (number of vessels per mm²) as well as average radial and tangential vessel diameter (µm) were measured at three positions on the wood disc. The size of the quadrats was chosen to include at least 20 vessels. Taking into account earlier findings on the temporal changes in vessel density in *R. mucronata* (Verheyden *et al.*, 2005), inter-annual variability was excluded by carrying out all measurements within the ring of the year 1998. The 1998 ring was the most recent ring that was fully developed in all samples (samples were

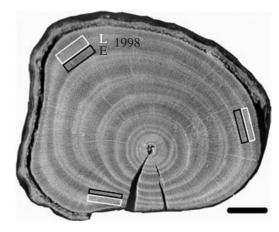


Fig. 3. Wood anatomical measurements were carried out in a time-standardized way. At three positions, chosen along a radius of high, moderate and slow growth rate, two quadrats (size exaggerated here for clarity) covering rainy season wood (earlywood, E) and dry season wood (latewood, L) of the year 1998 were studied. Scale bar=1 cm. Specimen number Tw56722, part of the Tervuren wood collection.

collected in 1999 and 2002). In addition, intra-annual variation was investigated by measuring the wood produced during the rainy season (earlywood, see Verheyden et al., 2004) and the wood produced during the dry season (latewood) of the year 1998 separately (Fig. 3). However, for samples collected at site seven (corresponding to SAL5) earlywood and latewood could not be examined separately as growth rings were too narrow to allow differentiation. In order to include SAL5 in the statistical analysis and to allow study of the variability of vessel features along the maximum salinity and inundation frequency gradient, annual averages were calculated for each site and included in the statistical analysis. With regard to asymmetrical wood discs, the three measuring positions were chosen along the longest, smallest and medium axis of the wood disc (see Fig. 3). Consequently, by comparing the three positions from each specimen with ring width, the within-tree growth rate effect on vessel features could be investigated. The between-tree correlation between growth rate and vessel diameter was investigated as well. For this purpose, growth rate data were used from a cambial marking experiment on 20 of the studied trees (Verheyden, 2004).

# Statistical analysis

To trace trends in the three vessel characters considered, as a function of salinity and inundation class, a repeated-measures ANOVA was carried out in STATISTICA 7-0 (StatSoft Inc., Tulsa, OK, USA). Two separate analyses were performed, one with salinity and one with inundation class as a grouping factor. A combined analysis could not be performed as all salinity categories do not occur at each inundation class. Both an analysis based on annual averages and an analysis considering rainy and dry season wood separately ('season' as an additional categorical variable) were performed. Vessel density was inserted as a repeated-measures factor with three levels, as

	Rainy season			Dry season			Annual average		
Effect	d.f. <sup>‡</sup>	MS <sup>§</sup>	F	d.f.	MS	F	d.f.	MS	F
Vessel density									
Salinity	4 (38)	2.78 (sqrt)	3.44*	4 (38)	0.47 (ln)	3.24*	5 (44)	0·14 (log)	6.63***
Position <sup>†</sup>	2	0.41 (sqrt)	2.57	2	0.04 (ln)	1.35	2	0.01 (log)	2.13
Inundation class	2 (40)	0.89 (ln)	7.92**	2 (40)	1.02 (ln)	7.51**	3 (46)	1.54E-03 (in)	10.07****
Position	2	0.02 (ln)	0.69	2	0.02 (ln)	0.52	2	3·09E-05 (in)	0.86
Tangential diameter									
Salinity	4 (38)	28.22	0.41	4 (38)	60.26	1.28	5 (44)	80.30	1.46
Position	2	1.84	0.12	2	33.72	2.06	2	22.46	1.46
Inundation class	2 (40)	58.04	0.89	2 (40)	17.37	0.35	3 (46)	68.36	1.20
Position	2	1.57	0.10	2	23.48	1.37	2	12.32	0.76
Radial diameter									
Salinity	4 (38)	147.47	1.11	4 (38)	209.36	2.04	5 (44)	392.78	3.36*
Position	2	35.96	1.52	2	9.57	0.36	2	25.31	1.16
Inundation class	2 (40)	272.72	2.14	2 (40)	158.30	1.43	3 (46)	561.12	4.75**
Position	2	46.84	1.87	2	2.07	0.08	2	33.90	1.49

Table 2. Repeated-measures ANOVA's of vessel density, radial and tangential diameter

measurements were carried out at three positions within each wood sample (Portney and Watkins, 2000). *Post-hoc* comparisons between group averages were made with Tukey's HSD test for unequal group sizes, as recommended by Quinn and Keough (2002). A Student's *t*-test for dependent samples was used to search for differences in vessel diameter and vessel density between dry and rainy season within sites. When the Levene's test indicated heterogeneity of variances or the Shapiro–Wilk's *W* test showed a non-normal distribution, a common logarithmic, natural logarithmic, square root or inverse transformation was executed to comply with the assumptions of an ANOVA/*t*-test. Finally, a Pearson correlation coefficient was calculated between the log-transformed growth rate and the radial vessel diameter.

# **RESULTS**

The repeated-measures ANOVA did not show a within-tree positional effect for vessel density, tangential or radial vessel diameter, for either salinity or inundation class (Table 2). Therefore, the vessel density obtained from the three positions on the stem disc was averaged and this average was used for all subsequent figures.

A significant positive relationship between vessel density and salinity was found for the rainy (earlywood) as well as for the dry season (latewood) (Fig. 4A, Table 2). This positive relationship was maintained when vessel densities were averaged (annual averages in order to include SAL5, see Materials and methods) (Table 2). A distinctly lower vessel density was recorded at the sites with low salinity, relative to the sites with high salinity (SAL1 to SAL3 vs. SAL5, P < 0.001, 0.01, 0.05, respectively), as shown by Tukey's HSD test.

In contrast to vessel density, no significant effect of salinity on the radial and tangential diameter was found in

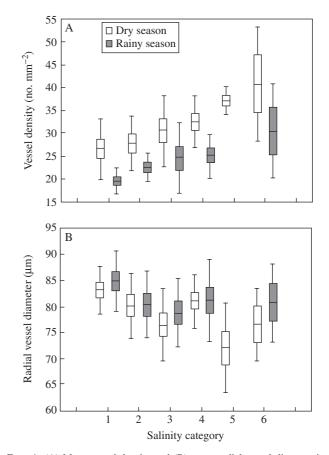


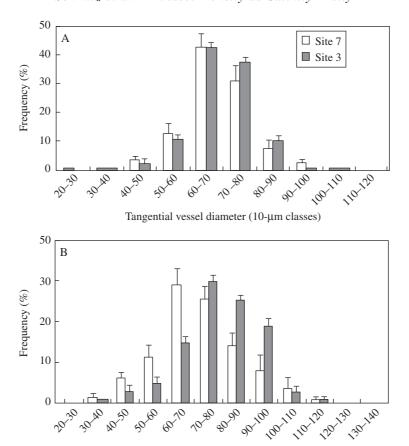
Fig. 4. (A) Mean vessel density and (B) mean radial vessel diameter in relation to salinity for both rainy and dry seasons. Salinity category five represents the annual average value of the respective vessel feature as growth rings were too narrow to differentiate rainy season and dry season wood (see also Materials and Methods). Line, mean; box, standard error; whiskers, s.d.

<sup>&</sup>lt;sup>†</sup> Measurements were repeated at three positions on each stem disc (see Fig. 3).

<sup>‡</sup> Error given in parentheses

<sup>§</sup> Mean square (MS) with transformation type in parentheses: in=inverse, ln=natural logarithm, log=logarithm (common base 10), sqrt=square root.

<sup>\*</sup> P < 0.05, \*\* P < 0.01, \*\*\* P < 0.001, \*\*\* P < 0.0001.



Radial vessel diameter (10-µm classes)

Fig. 5. Frequency distributions of the vessels, according to their (A) tangential and (B) radial vessel diameter (10-μm classes) for sites seven and three (see also Table 1, Fig 1), representing contrasting salinity categories (SAL2 and SAL5) and inundation classes (one and four). Error bars correspond to s.e.

Table 3. Vessel characteristics for earlywood and latewood (values are means of all six salinity categories) and results for the t-test for dependent samples (n=129)

Variable	Rainy season Mean ± s.d. (range)	Dry season Mean ± s.d. (range)	t-test
Vessel density (no. of vessels mm <sup>-2</sup> )	$23 \pm 7 (11-57)$	$30 \pm 9 \ (14-66)$	$t = 13.31 \ P < 0.0001$
Radial diameter (µm)	$81.26 \pm 7.81 (30.30 - 134.99)$	$79.87 \pm 7.38 (30.30 - 132.23)$	t = -2.50 P = 0.01
Tangential diameter (µm)	$71.32 \pm 5.73 (33.06 - 115.7)$	$70.72 \pm 5.36 (35.81 - 115.7)$	t = 1.85 P = 0.07

either rainy or dry season wood (Table 2). The invariable nature of the tangential diameter was further expressed in the size distribution (Fig. 5A). By contrast, a slight decline in radial diameter was observed at increased salinity (Fig. 4B), which was supported by a significant relationship for the annual averages (Table 2) and a shift in the size distribution from SAL2 to SAL5 (Fig. 5B). Differences in vessel features between rainy season and dry season were significant for vessel density and radial diameter, but not for tangential diameter (paired *t*-test, Table 3).

Similar to the results obtained for salinity, a positive significant relationship was found between vessel density and inundation class (and for annual averages) as well as for rainy and dry season measurements (Table 2). This relationship was most prominent when comparing class

one vs. class four (P < 0.05, Tukey's HSD test). However, there was a considerably lower vessel density at inundation class three compared with at inundation classes two and four (d.f.=46, P < 0.01 and 0.002, respectively, Tukey's HSD test), which interrupts the positive trend. With regard to vessel diameter, a significant relationship with inundation class was only detected for the annually averaged radial diameter (Table 2) although a trend in the data could not be detected visually.

# DISCUSSION

Vessel density increases from low- to high-salinity areas in the *R. mucronata* mangrove forest of Gazi (Fig. 4A), in accordance with observations for the mangrove-associated Annona glabra (Yáñez-Espinosa and Terrazas, 2001). Similar to earlier findings (Verheyden et al., 2004, 2005), a higher vessel density was also found in the dry season as compared with the rainy season (Fig. 4A, Table 3), suggesting that vessel density can be used as an indicator for temporal changes in salinity. Indeed, seasonal fluctuations in vessel density can be partly attributed to an increase in salinity from the rainy to dry season. Other seasonal factors possibly affecting vessel density are phenology (Slim et al., 1996; Drew, 1998; Salleo et al., 2003; Choat et al., 2005; Coupland et al., 2005), together with nutrients (February and Manders, 1999; Alongi et al., 2005), and water availability. A relatively higher vessel density is observed in the xylem of xerophytes compared with the vegetation of more mesic environments (Baas et al., 1983; Carlquist and Hoekman, 1985; Lindorf, 1994). Interestingly, Yáñez-Espinosa et al. (2001) found no differences in vessel number between different sites with presumed different soil water salinity (based on soil texture) in their study on Mexican R. mangle. The discrepancy between the two studies may be due to the small sample size (n = 12 vs. 50) and a lack of control over inter- and intra-annual variability of the former study. Although taxonomic differences cannot be excluded, it is clear that a time-standardized measuring approach should be used when comparing wood anatomical features between different sites in any dendroecological investigation. The developmental link between increasing vessel density with salinity can be explained by an adjustment in nutrient availability and/or auxin physiology with higher soil water salinity. Salt stress interferes with the uptake of nutrients such as Ca<sup>2+</sup>, Mg<sup>2+</sup> and K<sup>+</sup> (Popp et al., 1985; Naidoo, 2006; Súarez and Medina, 2006) and is reported to decrease auxin concentrations in poplar, leading to a decrease in vessel size (Junghans et al., 2006). Although vessel density was not evaluated by Junghans et al. (2006), a previous study notes that vessel density could also be affected by auxin (Aloni, 2004).

The functional significance of the changes in vessel densities in trunks of R. mucronata have also been considered. A high salinity creates an osmotic stress subjecting the xylem vessels to the risk of cavitation and subsequent embolism (Sperry and Tyree, 1988; Tyree and Sperry, 1989; Hacke and Sperry, 2001). The associated increase in vessel density may be interpreted as a strategy for conductive safety. The benefit is offered in two ways. First, when the same number of vessels are cavitated, a higher percentage of the transport system remains functional in wood of high vessel density than in wood of low vessel density (Baas et al., 1983; Villar-Salvador et al., 1997; Mauseth and Plemons-Rodriguez, 1998). Second, because vessels are not linear features (Tyree and Zimmermann, 2002; Kitin et al., 2004), a high proportion of vessels are at least at one point along their length in contact with each other via inter-vessel pits. Therefore, embolized vessels can be circumvented by means of the large number of alternative routes for water transport (Tyree et al., 1994; Carlquist, 2001).

The environmental responsiveness of vessel diameter to soil water salinity was found to be remarkably low, and

therefore its proxy potential is limited. Only a small tendency was shown towards smaller radial diameters at sites with a high salinity and during the dry season (Fig. 4B, Table 3). This does not correspond to the findings of an earlier study on R. mucronata from Kenya: a highresolution time series analysis, but only considering one site, showed that radial as well as tangential diameters were smaller in the dry than in the rainy season (Verheyden et al., 2005). A high-resolution approach might thus be required to reveal minor adjustments in tangential diameter (Tables 2) and 3). Similar to our results, Gillespie et al. (1998), during a study on *Breonadia salicina*, a tree of tropical, subtropical and semi-arid areas, also observed radial diameters to be more responsive to rainfall than were tangential diameters. This finding is further supported by the strikingly similar size distributions of the tangential as opposed to the radial diameters at sites with contrasting soil water salinity and inundation frequency (Fig. 5A, B). The authors concluded that radial diameter measurements should not be neglected in favour of tangential diameters, in agreement with the results presented herein.

Aside from a high vessel density, declining vessel dimensions are repeatedly mentioned in association with an increased conductive safety (Lo Gullo et al., 1995; Villagra and Roig Juñent, 1997; Arnold and Mauseth, 1999; Corcuera et al., 2004; Stevenson and Mauseth, 2004). The absence of a clear salinity effect on vessel diameters in this study (Table 2, Fig. 4B) can be explained by one or a combination of the following aspects. First, the discrepancy between tangential and radial diameter does not result from a prospective relationship between radial diameter and growth rate, either within (Table 2, Fig. 3) or between trees  $(r^2 = 0.044, P = n.s., n = 20)$ . The growth rate effect on vessel diameters reported by Reich et al. (2003) in 17 oak species in Florida may thus be an effect of environmental factors, correlated with growth rate (e.g. salinity). However, the incongruence may simply reflect inter-generic variation. An extensive analysis of the effect of growth rate on wood anatomy is needed to confirm the findings presented here. Secondly, xylem vessels with a bimodal diameter distribution offer the advantage of an efficient (large vessels) and safe (small vessels) water transport system (Mauseth and Stevenson, 2004). The functional benefit of this vessel combination explains its frequent occurrence in the flora of arid regions (Baas et al., 1983; Baas and Schweingruber, 1987; Villagra and Roig Juñent, 1997). However, as in the mangrove Aegiceras corniculatum (Sun and Lin, 1997), no bimodal vessel diameter distributions were detected in R. mucronata (Fig. 5). A third factor potentially interfering with an ecological trend in vessel diameter is age (Corcuera et al., 2004). In both radial (Verheyden et al., 2005) and tangential diameter (N. Schmitz, unpubl. res.) an age trend has sometimes been observed. To maintain a favourable water balance, when the tree is growing and increasing its leaf surface, trees usually produce longer and wider vessels in their stems with age (Tyree and Ewers, 1991; Hudson et al., 1998; Cruiziat et al., 2002). The vessels in SAL4 and SAL6 are larger than expected if a negative trend with salinity were present, but the impact of age can be excluded. The large vessels in both salinity categories are represented by young trees with a cambial age of, respectively, 11-24 and 4-20 years while the small vessels of SAL5 occurred in the oldest trees with a cambial age of 25-57 years (Fig. 4B, Table 1). Alternatively, cell wall thickness and thus conduit reinforcement could be more important than vessel lumen area with respect to conductive safety (Hacke and Sperry, 2001; Hacke et al., 2001). The absence of a selective force might then explain the missing plasticity in vessel size. In addition, differences in nutrient availability between the study sites might have interfered with salinity. Lovelock et al. (2006) found an increase in vessel diameter in R. mangle in response to P addition whereas vessel density did not change to any great degree. Finally, future studies should address the role of pit characteristics in the invariability of vessel diameter with changing salinity conditions. According to the air-seeding hypothesis, tension-induced cavitation is the result of air being sucked in via the pores in the inter-vessel pit membranes (Tyree et al., 1994; Choat et al., 2003; Konrad and Roth-Nebelsick, 2003). The presence of small pit pores in small vessels would provide them with a higher cavitation resistance as compared with large vessels (Tyree and Dixon, 1986; Sperry and Tyree, 1988; Lo Gullo and Salleo, 1991, 1993; Hargrave et al., 1994; Jarbeau et al., 1995). However, the relationship between vessel and pit pore diameter is still a subject of debate. Small pit pore diameters (Tyree et al., 1994; Sperry and Hacke, 2004) and/or small surface area of the intervessel pits (Orians et al., 2004; Wheeler et al., 2005; Ellmore et al., 2006; Hacke et al., 2006) have been reported to increase the cavitation resistance of the water transport system regardless of vessel diameter.

As with vessel diameter, vessel density is independent on both growth rate and age. Together with the clear trend of increased density with salinity, this validates the earlier suggestion of vessel density as a salinity proxy (Verheyden et al., 2005). However, as indicated by the overlap in the data (Fig. 4), application of the findings is restricted to comparative studies and no absolute salinity values can be predicted based on vessel density. The overlap in the data can at least partly be attributed to the interplay between salinity and inundation frequency in their influence on the vascular features of mangrove trees. In addition to a decrease in salinity, a lower inundation class is also observed to result in the presence of relatively few vessels (George and Nielsen, 2000; Woodcock et al., 2000; Yáñez-Espinosa and Terrazas, 2001), as this study confirms (Table 2). Again, no such findings were reported by Yáñez-Espinosa et al. (2001) on R. mangle from Mexico. The interaction between inundation class and salinity as reported here is a result of evaporation of the soil water when the tide is out, alternating with a regular or only an occasional flooding with sea water at, respectively, low and high inundation classes (Lin and Sternberg, 1992, 1993; Passioura et al., 1992). Aside from differences in tidal regime, the overlap in vessel density data may be caused by other factors that cause salinity to vary within and between sites. As mentioned above, these factors include land run-off, groundwater flow, river input, soil type and the degree of evaporation. In future studies, these factors must be accounted for just as wood anatomical features have to be sought that are exclusively related to salinity or inundation frequency. For example, ray height was found to give a good correlation with inundation frequency in some mangrove species of Mexico (Yáñez-Espinosa *et al.*, 2001). A combination of different wood anatomical features might then result in a proxy that allows the reconstruction of absolute changes in salinity, rather than only relative changes when studying vessel density alone. This proxy will be of intra-annual resolution as the salinity data are integrated over the rainy or dry season.

## CONCLUSIONS AND PERSPECTIVES

In this study, a clear trend of increasing vessel density with increasing soil water salinity was demonstrated. Although more data are required, neither age nor growth rate were found to interfere with the relationship between vessel density and salinity. Vessel density is therefore a promising environmental proxy, in particular for tropical dendrochronology, as adequate proxies for tropical regions are limited (Robertson et al., 2004; Speer et al., 2004; Brienen and Zuidema, 2005; Heinrich and Banks, 2005). Vessel diameter was surprisingly less sensitive to changes in salinity. Radial diameter was slightly more responsive to environmental variations than was tangential diameter; this variation cannot as yet be explained. In R. mucronata of Gazi Bay it is therefore a high vessel frequency and not small vessel size that most likely represents a strategy for conductive safety. This study has helped to elucidate the link between the hydraulic architecture of trees and their environment. However, to resolve this research question fully, insight has to be gained into the functional significance of the lack of plasticity in vessel diameter, the link with inter-vessel pits and the underlying developmental and physiological processes.

#### **ACKNOWLEDGEMENTS**

We thank Dr D. P. Gillikin for helpful comments on an earlier version of the manuscript and for assistance with collecting the samples, KMFRI staff for logistical help in the field, and two anonymous reviewers and Tim Colmer (Handling Editor) for their constructive comments and suggestions. This research was funded by a PhD grant of the Institute for the Promotion of Innovation through Science and Technology in Flanders (IWT-Vlaanderen) and a project of the Belgian Federal Science Policy Office (MO/37/015).

# LITERATURE CITED

Aloni R. 2004. The induction of vascular tissues by auxin. In: Davies PJ, ed. *Plant hormones—biosynthesis, signal transduction, action!* Dordrecht: Kluwer, 471–492.

Alongi DM. 2002. Present state and future of the world's mangrove forests. Environmental Conservation 29: 331–349.

Alongi DM, Clough BF, Robertson AI. 2005. Nutrient-use efficiency in arid-zone forests of the mangroves *Rhizophora stylosa* and *Avicennia* marina. Aquatic Botany 82: 121–131.

- Arnold DH, Mauseth JD. 1999. Effects of environmental factors on development of wood. American Journal of Botany 86: 367–371.
- Baas P, Schweingruber FH. 1987. Ecological trends in the wood anatomy of trees, shrubs and climbers. IAWA Bulletin new series 8: 245–274.
- Baas P, Werker E, Fahn A. 1983. Some ecological trends in vessel characters. *IAWA Bulletin new series* 4: 141–159.
- Ball MC. 1998. Mangrove species richness in relation to salinity and waterlogging: a case study along the Adelaide River floodplain, northern Australia. Global Ecology and Biogeography Letters 7: 73–82.
- **Brienen RJW, Zuidema PA. 2005.** Relating tree growth to rainfall in Bolivian rain forests: a test for six species using tree ring analysis. *Oecologia* **146**: 1–12.
- Carlquist S. 2001. Comparative wood anatomy, 2nd edn. Berlin: Springer-Verlag.
- Carlquist S, Hoekman DA. 1985. Ecological wood anatomy of the woody southern Californian flora. IAWA Bulletin new series 6: 319–347
- Choat B, Ball M, Luly J, Holtum J. 2003. Pit membrane porosity and water stress-induced cavitation in four co-existing dry rainforest tree species. *Plant Physiology* 131: 41–48.
- Choat B, Ball M, Luly J, Holtum J. 2005. Hydraulic architecture of deciduous and evergreen dry rainforest tree species from northeastern Australia. Trees 19: 305–311.
- Clough BF, Sim RG. 1989. Changes in gas exchange characteristics and water use efficiency of mangroves in response to salinity and vapour pressure deficit. *Oecologia* 79: 38–44.
- Corcuera L, Camarero JJ, Gil-Pelegrin E. 2004. Effects of a severe drougth on *Quercus ilex* radial growth and xylem anatomy. *Trees, Structure and Function* 18: 83–92.
- **Coupland GT, Paling EI, McGuinness KA. 2005.** Vegetative and reproductive phenologies of four mangrove species from northern Australia. *Australian Journal of Botany* **53**: 109–117.
- Cruiziat P, Cochard H, Améglio T. 2002. Hydraulic architecture of trees: main concepts and results. Annals of Forest Science 59: 723–752.
- Dahdouh-Guebas F, Mathenge C, Kairo JG, Koedam N. 2000. Utilization of mangrove wood products around Mida Creek (Kenya) amongst subsistence and commercial users. *Economic Botany* 54: 513–527.
- Dahdouh-Guebas F, Jayatissa LP, Di Nitto D, Bosire JO, Lo Seen D, Koedam N. 2005. How effective were mangroves as a defense against the recent tsunami? *Current Biology* 15: R443–R447.
- **Drew AP. 1998.** Growth rings, phenology, hurricane disturbance and climate in *Cyrilla racemiflora* L., a rain forest tree of the Luquillo mountains, Puerto Rico. *Biotropica* **30**: 35–49.
- Drexler JZ, Ewel KC. 2001. Effect of the 1997–1998 ENSO-related drought on hydrology and salinity in a Micronesian wetland complex. Estuaries 24: 347–356.
- Ellmore GS, Zanne AE, Orians CM. 2006. Comparative sectoriality in temperate hardwoods: hydraulics and xylem anatomy. *Botanical Journal of the Linnean Society* **150**: 61–71.
- Ewel KC, Bourgeois JA, Cole TG, Zheng S. 1998. Variation in environmental characteristics and vegetation in high-rainfall mangrove forests, Kosrae, Micronesia. *Global Ecology & Biogeography Letters* 7: 49–56.
- FAO. 2003. State of the world's forests. Mangrove conversion and conservation. Rome: Food and Agriculture Organization of the United Nations.
- **February E, Manders P. 1999.** Effects of water supply and soil type on growth, vessel diameter and vessel frequency in seedlings of three fynbos shrubs and two forests. *South African Journal of Botany* **65**: 382–387.
- George SS, Nielsen E. 2000. Signatures of high-magnitude 19th-century floods in *Quercus macrocarpa* tree rings along the Red River, Manitoba, Canada. *Geology* 28: 899–902.
- Gillespie RD, Sym SD, Rogers KH. 1998. A preliminary investigation of the potential to determine the age of individual trees of *Breonadia salicina* (Rubiaceae) by relating xylem vessel diameter and area to rainfall and temperature data. *South African Journal of Botany* 64: 316–321.

- Hacke UG, Sperry JS. 2001. Functional and ecological xylem anatomy.
  Perspectives in Plant Ecology, Evolution and Systematics 4/2:
  97–115
- Hacke UG, Sperry JS, Pockman WT, Davis SD, McCulloh KA. 2001.
  Trends in wood density and structure are linked to prevention of xylem implosion by negative pressure. *Oecologia* 126: 457–461.
- Hacke UG, Sperry JS, Wheeler JK, Castro L. 2006. Scaling of angiosperm xylem structure with safety and efficiency. *Tree Physiology* 26: 689–701.
- Hargrave KR, Kolb KJ, Ewers FW, Davis SD. 1994. Conduit diameter and drougth-induced embolism in *Salvia mellifera* Greene (Labiatae). *New Phytologist* 126: 695–705.
- **Heinrich I, Banks JCG. 2005.** Dendroclimatological potential of the Australian red cedar. *Australian Journal of Botany* **53**: 21–32.
- **Hoguane AM, Hill AE, Simpson JH, Gowers DG. 1999.** Diurnal and tidal variation of temperature and salinity in the Ponta Rasa mangrove swamp, Mozambique. *Estuarine, Coastal and Shelf Science* **49**: 251–264.
- **Hudson I, Wilson L, Van Beveren K. 1998.** Vessel and fibre property variation in *Eucalyptus globulus* and *Eucalyptus nitens*: some preliminary results. *IAWA Journal* **19**: 111–130.
- **Jarbeau JA, Ewers FW, Davis SD. 1995.** The mechanism of water-stress-induced embolism in two species of chaparral shrubs. *Plant, Cell and Environment* **18**: 189–196.
- Junghans U, Polle A, Düchtig P, Weiler E, Kuhlman B, Gruber F, Teichmann T. 2006. Adaptation to high salinity in poplar involves changes in xylem anatomy and auxin physiology. *Plant, Cell and Environment* 29: 1519–1531.
- Kairo JG, Dahdouh-Guebas F, Bosire J, Koedam N. 2001. Restoration and management of mangrove systems—a lesson for and from the East African region. *South African Journal of Botany* 67: 383–389.
- Kathiresan K. 2002. Why are mangroves degrading? Current Science 83: 1246–1249.
- Kitheka JU. 1997. Coastal tidally-driven circulation and the role of water exchange in the linkage between tropical coastal ecosystems. Estuarine, Coastal and Shelf Science 45: 177–187.
- Kitin P, Fujii T, Abe H, Funada R. 2004. Anatomy of the vessel network within and between tree rings. American Journal of Botany 91: 779–788.
- **Konrad W, Roth-Nebelsick A. 2003.** The dynamics of gas bubbles in conduits of vascular plants and implications for embolism repair. *Journal of Theoretical Biology* **224**: 43–61.
- **Kovacs JM, Wang J, Blanco-Correa M. 2001.** Mapping disturbances in a mangrove forest using multi-data landsat TM imagery. *Environmental Management* **27**: 763–776.
- Lieth H, Berlekamp J, Fuest S, Riediger S. 1999. CD 1—climate diagram world atlas, 1st edn. Leiden: Backhuys Publishers.
- Lin G, Sternberg LdaSL. 1992. Effect of growth form, salinity, nutrient and sulfide on photosynthesis, carbon isotope discrimination and growth of Red Mangrove (*Rhizophora mangle L.*). Australian Journal of Plant Physiology 19: 509–517.
- Lin G, Sternberg LdaSL. 1993. Effects of salinity fluctuation on photosynthetic gas exchange and plant growth of the red mangrove (Rhizophora mangle L.). Journal of Experimental Botany 44: 9–16.
- **Lindorf H. 1994.** Eco-anatomical wood features of species from a very dry tropical forest. *IAWA Journal* **15**: 361–376.
- **Lo Gullo MA, Salleo S. 1991.** Three different methods for measuring xylem cavitation and embolism: a comparison. *Annals of Botany* **67**: 417–424.
- **Lo Gullo MA, Salleo S. 1993.** Different vulnerabilities of *Quercus ilex* L. to freeze- and summer tension-induced xylem embolism: an ecological interpretation. *Plant, Cell and Environment* **16**: 511–519.
- Lo Gullo MA, Salleo S, Piaceri EC, Rosso R. 1995. Relations between vulnerability to xylem embolism and xylem conduit dimensions in young trees of *Quercus cerris*. Plant, Cell and Environment 18: 661–669.
- Lopez-Portillo J, Ewers FW, Angeles G. 2005. Sap salinity effects on xylem conductivity in two mangrove species *Plant*, *Cell and Environment* 28: 1285–1292.
- Lovelock CE, Ball MC, Choat B, Engelbrecht BMJ, Holbrook NM, Feller IC. 2006. Linking physiological processes with mangrove forest structure: phosphorus deficiency limits canopy development,

- hydraulic conductivity and photosynthetic carbon gain in dwarf Rhizophora mangle. Plant, Cell and Environment 29: 793–802.
- **Macnae W. 1968.** A general account of the fauna and flora of mangrove swamps and forests in the Indo-West-Pacific region. *Advances in Marine Biology* **6**: 73–270.
- Marchand C, Baltzer F, Lallier-Verges E, Alberic P. 2004. Pore-water chemistry in mangrove sediments: relationship with species composition and developmental stages (French Guiana). *Marine Geology* 208: 361–381.
- Matthijs S, Tack J, van Speybroeck D, Koedam N. 1999. Mangrove species zonation and soil redox state, sulphide concentration and salinity in Gazi Bay (Kenya), a preliminary study. *Mangroves and Salt Marshes* 3: 243–249.
- **Mauseth JD, Plemons-Rodriguez BJ. 1998.** Evolution of extreme xeromorphic characters in wood: a study of nine evolutionary lines in Cactaceae. *American Journal of Botany* **85**: 209–218.
- **Mauseth JD, Stevenson JF. 2004.** Theoretical considerations of vessel diameter and conductive safety in populations of vessels. *International Journal of Plant Sciences* **165**: 359–368.
- Menezes M, Berger U, Worbes M. 2003. Annual growth rings and long-term growth patterns of mangrove trees from the Bragança peninsula, North Brazil. Wetlands Ecology and Management 11: 233–242.
- **Moberg F, Rönnbäck P. 2003.** Ecosystem services of the tropical seascape: interactions, substitutions and restoration. *Ocean and Coastal Management* **43**: 27–46.
- **Naidoo G. 1985.** Effects of waterlogging and salinity on plant–water relations and on the accumulation of solutes in three mangrove species. *Aquatic Botany* **22**: 133–143.
- Naidoo G. 1986. Response of the mangrove Rhizophora mucronata to high salinities and low osmotic potentials. South African Journal of Botany 52: 124–128.
- Naidoo G. 1989. Seasonal plant water relations in a South African mangrove swamp. Aquatic Botany 33: 87–100.
- Naidoo G. 2006. Factors contributing to dwarfing in the mangrove *Avicennia marina*. *Annals of Botany* 97: 1095–1101.
- Orians CM, van Vuuren MMI, Harris NL, Babst B, Ellmore GS. 2004. Differential sectoriality in long-distance transport in temperate tree species: evidence from dye flow, 15N transport, and vessel element pitting. *Trees* 18: 501–509.
- Paliyavuth C, Clough B, Patanaponpaiboon P. 2004. Salt uptake and shoot water relations in mangroves. Aquatic Botany 78: 349–360.
- Passioura JB, Ball MC, Knight JH. 1992. Mangroves may salinize the soil and in so doing limit their transpiration rate. *Functional Ecology* 6: 476–481.
- Popp M, Larher F, Weigel P. 1985. Osmotic adaptation in Australian mangroves. *Vegetatio* 61: 247–253.
- Portney LG, Watkins MP. 2000. Foundations of clinical research: applications to practice, 2nd edn. Upper Saddle River, NJ: Prentice Hall Health.
- Quinn GP, Keough MJ. 2002. Experimental design and data analysis for biologists, Cambridge: Cambridge University Press.
- Reich PB, Wright IJ, Cavender-Bares J, Craine JM, Oleksyn J, Westoby M, Walters MB. 2003. The evolution of plant functional variation: traits, spectra and strategies. *International Journal of Plant Sciences* 164: S143–S164.
- Ridd PV, Renagi S. 1996. Profiling groundwater salt concentrations in mangrove swamps and tropical salt flats. *Estuarine*, *Coastal and Shelf Science* 43: 627–635.
- Robertson I, Froyd CA, Walsh RPD, Newbery DM, Woodborne S, Ong RC. 2004. The dating of dipterocarp tree rings: establishing a record of carbon cycling and climatic change in the tropics. *Journal* of Quaternary Science 19: 657–664.
- Rönnbäck P. 1999. The ecological basis for economic value of seafood production supported by mangrove ecosystems. *Ecological Eco*nomics 29: 235–252.
- Salleo S, Nardini A, Raimondo F, Lo Gullo MA, Pace F, Giacomich P. 2003. Effects of defoliation caused by leaf miner Cameria ohridella on wood production and efficiency in Aesculus hippocastanum growing in north-eastern Italy. Trees, Structure and Function 17: 367–375
- Slim FJ, Gwada PM, Kodjo M, Hemminga MA. 1996. Biomass and litterfall of *Ceriops tagal* and *Rhizophora mucronata* in the

- mangrove forest of Gazi Bay, Kenya. Marine and Freshwater Research 47: 999-1007.
- Sobrado MA. 2001. Hydraulic properties of a mangrove Avicennia germinans as affected by NaCl. Biologia Plantarum 44: 435–438.
- **Spalding M, Blasco F, Field C. 1997.** *World mangrove atlas.* Okinawa: The International Society for Mangrove Ecosystems.
- Speer JH, Orvis KH, Grissino-Mayer HD, Kennedy LM, Horn SP. 2004. Assessing the dendrochronological potential of *Pinus occidentalis* Swartz in the Cordillera Central of the Dominican Republic. The Holocene 14: 561–567.
- Sperry JS, Hacke UG. 2004. Analysis of circular bordered pit function I. Angiosperm vessels with homogenous pit membranes. American Journal of Botany 91: 369–385.
- Sperry JS, Tyree MT. 1988. Mechanism of water stress-induced xylem embolism. *Plant Physiology* 88: 581–587.
- Stevenson JF, Mauseth JD. 2004. Effect of environment on vessel characters in cactus wood. *International Journal of Plant Sciences* 165: 347–357.
- Súarez N, Medina E. 2006. Influence of salinity on Na+ and K+ accumulation, and gas exchange in Avicennia germinans. Photosynthetica 44: 268–274.
- Sun Q, Lin P. 1997. Wood structure of *Aegiceras corniculatum* and its ecological adaptations to salinities. *Hydrobiologia* 352: 61–66.
- **Tomlinson PB. 1994.** *The botany of mangroves*. Cambridge: Cambridge University Press.
- **Tyree MT, Dixon MA. 1986.** Water stress induced cavitation and embolism in some woody plants. *Physiologia Plantarum* **66**: 397–405
- **Tyree MT, Ewers FW. 1991.** The hydraulic architecture of trees and other woody plants. *New Phytologist* **119**: 345–360.
- Tyree MT, Sperry JS. 1989. Vulnerability of xylem to cavitation and embolism. *Annual Review of Plant Physiology and Plant Molecular Biology* 40: 19–38.
- **Tyree MT, Zimmermann MH. 2002.** *Xylem structure and the ascent of sap.* 2nd edn. Berlin: Springer-Verlag.
- Tyree MT, Davis SD, Cochard H. 1994. Biophysical perspectives of xylem evolution: is there a tradeoff of hydraulic efficiency for vulnerability to dysfunction? *IAWA Journal* 15: 335–360.
- UNEP. 2001. Eastern African Database and Atlas Project (EAF/14). The Eastern African coastal resources atlas: Kenya. United Nations Environmental Program.
- Valiela I, Bowen JL, York JK. 2001. Mangrove forests: one of the world's threatened major tropical environments. *BioScience* 31: 807–815.
- Verheyden A. 2004. Rhizophora mucronata wood as a proxy for changes in environmental conditions. A study of the wood anatomy, stable isotope chemistry and inorganic composition of a Kenyan mangrove species. PhD Thesis, Vriie Universiteit Brussel. Belgium.
- Verheyden A, Kairo JG, Beeckman H, Koedam N. 2004. Growth rings, growth ring formation and age determination in the mangrove, Rhizophora mucronata. Annals of Botany 94: 59–66.
- Verheyden A, De Ridder F, Schmitz N, Beeckman H, Koedam N. 2005. High-resolution time series of vessel density in Kenyan mangrove trees reveal a link with climate. New Phytologist 167: 425–435.
- Villagra PE, Roig Juñent FA. 1997. Wood structure of Prosopis alpataco and P. argentina growing under different edaphic conditions. IAWA Journal 18: 37–51.
- Villar-Salvador P, Castro-Diez P, Pérez-Rontomé C, Montserrat-Marti G. 1997. Stem xylem features in three Quercus (Fagaceae) species along a climatic gradient in NE Spain. Trees, Structure and Function 12: 90–96.
- Watson JG. 1928. Mangrove forests of the Malay Peninsula. *Malay Forest Records, no. 6.* Singapore: Fraser and Neve, 275.
- Wheeler JK, Sperry JS, Hacke UG, Hoang N. 2005. Inter-vessel pitting and cavitation in woody Rosaceae and other vesselled plants: a basis for a safety versus efficiency trade-off in xylem transport. *Plant, Cell* and Environment 28: 800–812.
- Wiemann MC, Wheeler EA, Manchester SR, Portier KM. 1998. Dicotyledonous wood anatomical characters as predictors of climate. Palaeogeography, Palaeoclimatology, Palaeoecology 139: 83–100.
- Woodcock DW, Santos GD, Reynel C. 2000. Wood characteristics of Amazon forest types. IAWA Journal 21: 277–292.

- Yáñez-Espinosa L, Terrazas T. 2001. Wood and bark anatomy variation
- of Annona glabra L. under flooding. Agrociencia 35: 51–63.
  Yáñez-Espinosa L, Terrazas T, López-Mata L. 2001. Effects of flooding on wood and bark anatomy of four species on a mangrove forest community. Trees, Structure and Function 15: 91-97.
- Zimmermann U, Zhu JJ, Meinzer FC, Goldstein G, Schneider H, Zimmermann G, et al. 1994. High molecular weight organic compounds in the xylem sap of mangroves. Implications for long distance water transport. Botanica Acta 107: 218-229.